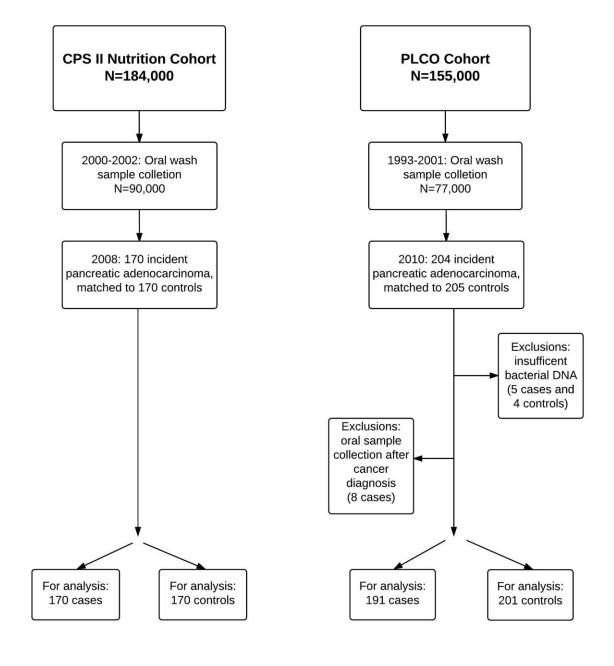
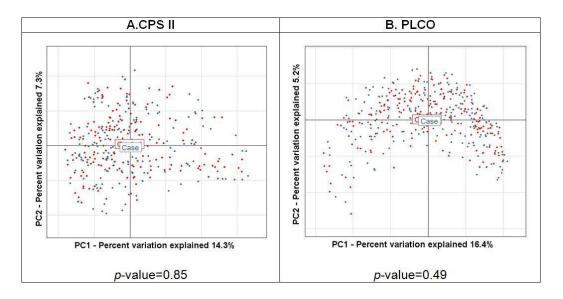
## Supplementary figures

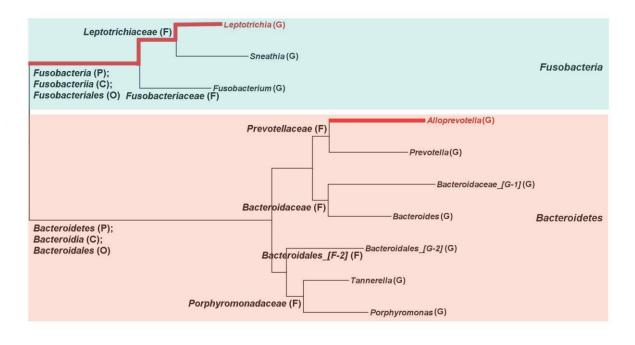
Supplementary Figure 1: Flow chart of cases and controls inclusion in the American Cancer Society Cancer Prevention Study (CPS) II and National Cancer Institute Prostate, Lung, Colorectal, and Ovarian Cancer



Supplementary Figure 2: Overall oral microbiota structure according to subsequent pancreatic cancer status in a case—control study nested within the CPS II and the PLCO cohorts



Supplementary Figure 3: Phylogenetic tree of taxa (phylum-genus) associated with pancreatic cancer risk in the combined CPS II and PLCO cohort.



0.1 substitutions per rRNA position